### **COMPOSITION**

#### What is Composition?


- How the elements of a photo are arranged
- Can be made up of multiple elements or just a few
- How an artist tells a story within the confines of a single frame

#### Humans and Images

- Brightest element
- Most saturated colour
- Area of highest contrast
- Human face

## **Negative Space**

- The area surrounding the main subject, which is left unoccupied
- Helps draw the eye to the main subject less distraction
- Portrays a sense of scale and adds impact to the image
- Frame your subject closer to the edge of the frame
- Use a shallow depth of field to blur the background






f/11, 1/250 sec, ISO 100, 50mm



f/11, 1/13 sec, ISO 100, 50mm



f/11 1/25 sec ISO 100 50mm



f/3.5, 1/3200sec, ISO 100, 33mm

## Perspective


- The sense of depth or spatial relationship between objects in a photo
- By changing perspective, subjects can appear much smaller or larger than normal
- Up and down
- Get high or low
- Fill the frame get close
- Place something in the foreground
- Look for reflections




f/5.6 1/40sec ISO100 10mm



f/3.5 1/80sec ISO 400 26mm




f/2.8 1/4000sec ISO 100 50mm




f/8, 1/1000 sec, ISO 100, 50mm

#### **Leading Lines**

- Line that directs the eye into the frame, leading to the subject
- Best if coming from the corners
- Rivers, streams, paths, walls




f/11, 1/160 sec, ISO 100, 15mm



f/16, 1/320 sec, ISO 100, 15mm



f/7.1 1/320 sec ISO 100 50mm



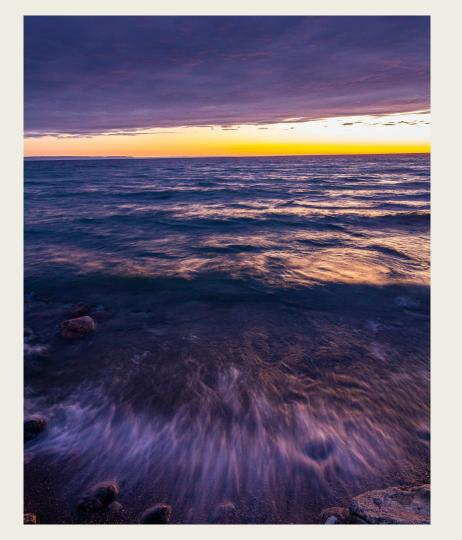
f/7.1 1/20 sec ISO 100 26mm

#### Foreground Interest


- Can create a more dynamic and interesting photo
- Can lead the viewer's eye into the shot
- Adds depth and perspective
- Get low to accentuate the foreground



f/5.6, 1/640 sec, ISO 200, 18mm




f/8.0 0.6sec ISO400 13mm



F/8 1/1000 sec ISO 100 18mm

#### Framing


- Add interest to other parts of the image
- Draws attention to the subject
- Shoot through a window, door, archway
- Adds depth, layers, context



f/11, 1/200 sec, ISO 100, 15mm



f/8 1/60 sec ISO 100 18mm



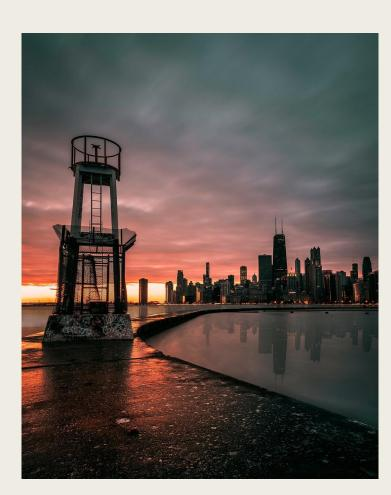
f/ 8 1/25 sec ISO 100 50mm



f/ 2.8 1/800 sec ISO 100 50mm

#### **General Composition Tips**

- Keep horizon straight
- Don't just settle for your first composition
- Check your edges
- Look for balance symmetry, complementary colours, asymmetry
- Keep it simple



# Question time!

